

MINGLE COLLECTION SPECIFICATIONS

MINGLE

The Mingle tables have multiple fun shapes that allow you a variety of configurations for any fun learning space. Mingle tables move up or down with pin-set legs, can gather for group tables for collaborative learning or separate into single tables, for personal use. It offers options like casters, ganging and power/data to give you the adaptability that works right for your space.



BOOMER



BOWED TRAPEZOID



TILTED SQUARE



SQUARE



ORDERING INFORMATION

- 1) Series Name
- 2) Model Number
- 3) Size
- 4) Quantity
- 5) Laminate Selection and No.

BASE SPECIFICATIONS

Table Height: Table height range is 23.25" to 31.25" with glides,26" to 34" with casters.

Legs: The Mingle offers adjustable tubular steel upper leg in brushed aluminum with a 2" diameter chrome lower. Adjustable height legs include a positive locking device that employ two set screws to secure the lower leg. These are adjustable via the included Allen-head setscrew and wrench.

6) Edge Style Code and Color

7) Optional Items

Plate: 5-3/8" x 5-3/8" triangle and it is 1/8" thick

Glides: Premium ABS plastic adjustable glides

Casters: All models available with optional 3" dia. premium smooth rolling black plastic locking casters. Wire management not available.

Assembly: Mingle base is a completely welded one piece outer sleeve with pin adjustable insert, no tie-rod assembly. The top plate is welded to the vertical column. Leg mounts to tabletop with ¼-20 machine screws into metal inserts in top; NO WOOD SCREWS ARE USED.

STANDARD BASE FINISHES

Metal Legs: Brushed aluminum outer sleeve with a polished chrome inner adjustable lower leg

TABLE TOP SPECIFICATIONS

Table Top

Table top core is CARB Compliant 1.25" particle board. Laminate and phenolic backing are glued with water based adhesives. Tops have radius corners.

COLOR / EDGE SELECTION

Laminate Selections

ERG offers over 1000 standard laminate choices from Nevamar, Wilsonart, Formica and Pionite. Wood veneer is available in transparent stain colors - custom stain matching available for an upcharge.

Edge Selections

ERG offers a wide variety of table top edge materials including PVC, wood, aluminum and resin/urethane.

Special Edge Note: When ganging or butting tables together, ERG recommends using 3MM flat edge or flat wood edge. Square tables using **T-MOLD** edge will have a 3" radius on all corners.

Table Edges

All corners have a radius edge.

- Edges available are:
- 2B (3MM solid colors)
- 3A (3MM woodgrain colors)
- 4B (exposed multi-ply flat).

-0124



OPTIONS

- CODE: GD3 Flat Ganging Device for Café & Training Tables
- CODE: CAS3 3" Locking Casters Black



GLIDE: TABLE HEIGHT RANGE

Adjustable in 1" increments. NOTE: HEIGHT INCLUDES 1.25" TABLE TOP



_ 0124





MODEL / DESCRIPTION / LIST PRICING

MINGLE | TRAINING | TILTED SQUARE

	Model	Table Top	Shpg.			LAMINATE TOP EDGES		
	Number	Size	Wght	Legs	2B	3A	6Q	
	MGLTSQ	36 X 52	85	4	\$1167	\$1441	\$2568	
TILTED								

MINGLE | TRAINING | BOWED TRAPEZOID

Model	Model Table Top			LAMINATE TOP EDGES			
Number	Size	Wght	Legs	2B	3A	6Q	
MGLTZD	28 X 60	90	4	\$1185	\$1463	\$2606	

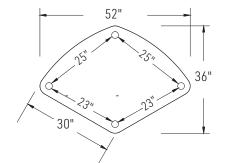
BOWED TRAPEZOID

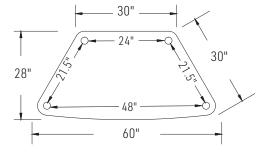
SQUARE

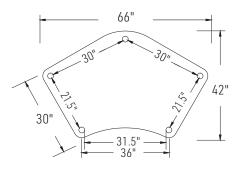
MINGLE | TRAINING | BOOMER

Model	el Table Top Shpg			LAMINATE TOP EDGES			
Number	Size	Wght	Legs	2B	3A	6Q	
MGLBMR	42 X 66	102	5	\$1432	\$1760	\$3151	

BOOMER







OPTIONS							
Add upcharge to list price and code to model number							
CAS3 3" Locking Casters - Black \$34 ea. GD3 Flat Ganging Device for Café & Training Tables \$144 per pair							per pair

-0124





42" ROUND TRAINING TABLE



36" SQUARE TRAINING TABLE

MODEL / DESCRIPTION / LIST PRICING

MINGLE | TRAINING | ROUND

	Model Table Top		Shpg.		LAMINATE TOP EDGES			
	Number	Size	Wght	Legs	2B	3A	6Q	
	MGL36D	36" Dia.	58	4	\$952	\$1137	\$2094	
ROUND	MGL42D	42" Dia.	72	4	\$1129	\$1385	\$2484	
	MGL48D	48" Dia.	88	4	\$1306	\$1612	\$2873	

MINGLE | TRAINING | SQUARE

	Model	Table Top	Shpg.		LAMINAT		TE TOP EDGES		
	Number	Size	Wght	Legs	2B	3A	6Q		
	MGL36S	36" Sq.	72	4	\$952	\$1137	\$2094		
SQUARE	MGL42S	42" Sq.	90	4	\$1156	\$1415	\$2544		

OPTIONS

	Add upcharge	to list price	and code to	model number		
CAS3 3" Locking Casters - E	Black \$34	ea.	GD3	Flat Ganging Device for Café & Training Tables	\$144	per pair

___0124



MINGLE COLLECTION TRAINING TABLES



MODEL / DESCRIPTION / LIST PRICING

MINGLE | TRAINING | RECTANGLE

	Model	Table Top	Shpg.			LAMINATE TOP EDGES	
	Number	Size	Wght	Legs	2B	ЗA	6Q
	MGL2436	24 X 36	61	4	\$896	\$1059	\$1971
	MGL2448	24 X 48	70	4	\$941	\$1119	\$2070
RECTANGLE	MGL2460	24 X 60	79	4	\$985	\$1185	\$2168
	MGL2472	24 X 72	88	4	\$1114	\$1335	\$2450
	MGL3036	30 X 36	68	4	\$936	\$1115	\$2060
	MGL3048	30 X 48	79	4	\$991	\$1191	\$2180
	MGL3060	30 X 60	90	4	\$1045	\$1269	\$2300
	MGL3072	30 X 72	102	4	\$1184	\$1430	\$2604
	MGL3648	36 X 48	88	4	\$1053	\$1279	\$2316
	MGL3660	36 X 60	102	4	\$1116	\$1367	\$2456
	MGL3672	36 X 72	115	4	\$1263	\$1546	\$2780

OPTIONS Add upcharge to list price and code to model number

CAS3	3" Locking Casters - Black

\$34 ea.

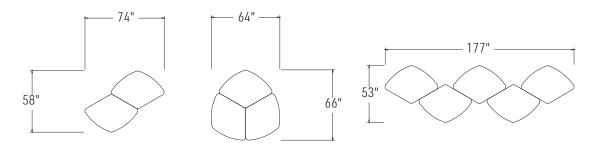
GD3 Flat Ganging Device for Café & Training Tables

\$144 per pair

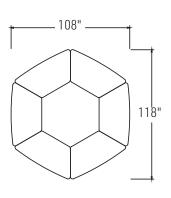
-0124

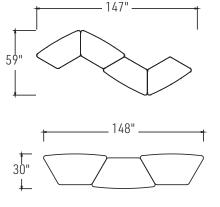


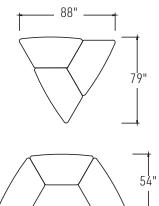
TILTED SQUARE



TRAPEZOID

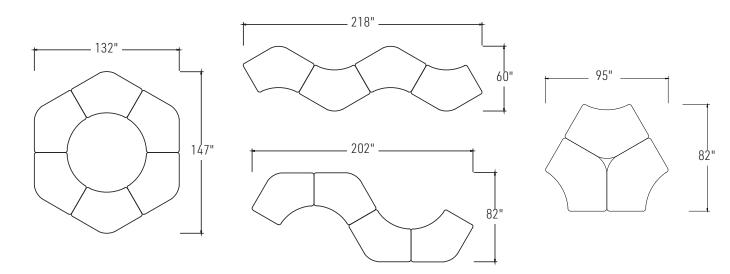






- 118"

BOOMER



_ 0124



MULTI-SHAPED CONFIGURATIONS

