

# POST COLLECTION SPECIFICATIONS

#### **POST**

Post tables offer some classic and unique table top shapes, that are great for focused or group activities for training room spaces. It has additional lower heights for children's applications and two leg designs of square or round legs.



24" SQUARE CAFÉ TABLE



48X72" CONFERENCE TABLE

#### **ORDERING INFORMATION**

- 1) Series Name
- 2) Model Number
- 3) Size
- 4) Quantity
- 5) Leg Powder Coat Color

#### 6) Laminate Selection and No.

- 7) Edge Style Code and Color
- 8) Optional Items

#### **BASE SPECIFICATIONS**

Café Legs: The Post leg is made with 2", 14 gauge steel tubing.

Round leg is standard, square leg is optional.

Conference Legs: The Post Conference leg is made with 3",

14 gauge round steel tubing.

Plate: 2" x 4" or 8" x 8" stamped metal plate

Glides: Adjustable steel glides

**Assembly:** Post base is a completely welded one piece base, no tie-rod assembly. The top plate is welded to the vertical column. Base mounts to tabletop with ¼-20 x 1" machine screws into metal inserts in top; NO WOOD SCREWS ARE USED. For tables over 72" in length, two heavy duty steel stretcher bars are provided.

#### STANDARD BASE FINISHES

Round Leg: Standard Powder Coat

#### **OPTIONAL BASE FINISHES**

Round Leg: Polished Chrome Square Leg: Standard Powder Coat



ROUND LEG

#### **TABLE TOP SPECIFICATIONS**

#### **Table Tops**

Table top core is CARB Phase I & Phase II Compliant. Laminate, wood veneer and phenolic backing are glued with water based adhesives.

#### Easy-Fold Mechanism

Lightweight, heavy-duty, and very easy to operate. On folding models, lightweight designer-styled mechanism offers soft visual aesthetics ("non-industrial look"), consists of a nylon injection molded housing, cast aluminum pivot and metal locking slider. Rigid, taper locking design is activated by single lever that also locks in folded position. Legs fold flat and can be stored horizontally. ANSI/BIFMA tested. Round legs are only available on folding.

#### **COLOR / EDGE SELECTIONS**

#### Laminate/Veneer Selections

ERG offers over 1000 standard laminate choices from Nevamar, Wilsonart, Formica and Pionite. Wood veneer is available in transparent stain colors - custom stain matching available for an upcharge.

#### **Edge Selections**

ERG offers a wide variety of table top edge materials including PVC, wood, aluminum and resin/urethane.

Special Edge Note: When ganging or butting tables together, ERG recommends using 3MM flat edge or flat wood edge. Square tables using **T-MOLD** edge will have a 3" radius on all corners.



## **OPTIONS**

- CODE: SL 2" Square Post Legs
- CODE: CAS3 3" Locking Casters Black
- CODE: GD3 Flat Ganging Device for Café & Training Tables
- CODE: STH Special Table Height (other than 29")
- CODE: PC Polished Chrome Legs (round leg only)

- CODE: RAD 3" Radius Corners for 3MM Edge
- CODE: SLG Self-Leveling Glide
- CODE: COT Oval table top
- CODE: CBT Boat table top
- CODE: CAT Almost Rectangle Table Top

Note: When ordering modesty panel, table and panel must have 3MM edge.







BLACK LOCKING CASTERS



FLAT GANGING DEVICE



POLISHED CHROME LEGS



SELF LEVELING GLIDE

## **OPTIONAL CONFERENCE TABLE SHAPES**



OVAL TOP CODE: COT



BOAT TOP CODE: CBT



ALMOST RECTANGLE TOP CODE: CAT

- 0324





48" ALMOST SQUARE CAFÉ TABLE SHOWN WITH OPTIONAL SQUARE LEGS

# **MODEL / DESCRIPTION / LIST PRICING**

# POST | CAFÉ | ROUND



Model	TableTop	Number	Table	Shpg.		I	LAMINATE T	OP ASSOR	TED EDGES			VENEE	RTOP
Number	Size	of Legs	Height	Wght	GRP1	GRP2	GRP3	GRP4	GRP5	GRP6	GRP7	GRP8	GRP9
PT24D	24"Dia.	4	29"	32	\$767	\$780	\$800	\$871	\$1013	\$1134	\$1279	\$1825	\$2106
PT30D	30"Dia.	4	29"	43	\$977	\$992	\$1023	\$1117	\$1308	\$1466	\$1658	\$2337	\$2682
PT36D	36"Dia.	4	29"	53	\$1048	\$1071	\$1116	\$1232	\$1462	\$1653	\$1887	\$2561	\$2884
PT42D	42"Dia.	4	29"	72	\$1238	\$1271	\$1362	\$1530	\$1865	\$2145	\$2481	\$3151	\$3415
PT48D	48"Dia.	4	29"	86	\$1430	\$1467	\$1585	\$1786	\$2193	\$2533	\$2940	\$3675	\$3942
PT54D	54"Dia.	4	29"	101	\$1723	\$1769	\$1920	\$2178	\$2692	\$3122	\$3637	\$4467	\$4739
PT60D	60"Dia.	4	29"	118	\$1868	\$1920	\$2108	\$2406	\$3000	\$3498	\$4093	\$4916	\$5145

# POST | CAFÉ | SQUARE



Model	TableTop	Number	Table	Shpg.			LAMINATET	OP ASSOR	TED EDGES			VENEE	RTOP
Number	Size	of Legs	Height	Wght	GRP1	GRP2	GRP3	GRP4	GRP5	GRP6	GRP7	GRP8	GRP9
PT24S	24"Sq.	4	29"	40	\$901	\$913	\$924	\$1001	\$1149	\$1273	\$1423	\$2106	\$2472
PT2430S	24x30Sq.	4	29"	49	\$947	\$960	\$985	\$1072	\$1247	\$1391	\$1567	\$2247	\$2598
PT30S	30"Sq.	4	29"	54	\$977	\$992	\$1023	\$1117	\$1308	\$1466	\$1658	\$2337	\$2682
PT36S	36"Sq.	4	29"	67	\$1048	\$1071	\$1116	\$1232	\$1462	\$1653	\$1887	\$2561	\$2884
PT42S	42"Sq.	4	29"	90	\$1272	\$1301	\$1390	\$1558	\$1895	\$2174	\$2509	\$3215	\$3499
PT48S	48"Sq.	4	29"	107	\$1492	\$1529	\$1641	\$1844	\$2251	\$2590	\$2996	\$3281	\$3643
PT54S	54"Sq.	4	29"	126	\$1723	\$1769	\$1920	\$2178	\$2692	\$3122	\$3637	\$4467	\$4739
PT60S	60"Sq.	4	29"	148	\$1868	\$1920	\$2108	\$2406	\$3000	\$3498	\$4093	\$4916	\$5145

# POST | CAFÉ | ALMOST SQUARE



Model	TableTop	Number	Table	Shpg.			LAMINATE 1	TOP ASSORT	TED EDGES			VENEE	RTOP
Number	Size	of Legs	Height	Wght	GRP1	GRP2	GRP3	GRP4	GRP5	GRP6	GRP7	GRP8	GRP9
PT48AS	48" x 48"	4	29"	107	NA	\$1931	\$2132	\$2441	NA	\$3573	\$4190	\$4265	\$4530
PT54AS	54" x 54"	4	29"	126	NA	\$2161	\$2403	\$2762	NA	\$4083	\$4803	\$5619	\$5778
PT60AS	60" x 60"	4	29"	148	NA	\$2374	\$2665	\$3081	NA	\$4609	\$5440	\$6251	\$6345

## **OPTIONS**

CAS3	3" Locking Casters - Black	\$34	ea.
GD3	Flat Ganging Device for Café & Training Tables	\$144	per pair
STH	Special Table Height (other than 29")	\$66	per leg

SL	Square Leg/Column	\$141	per leg
PC	Polished Chrome (round leg only)	\$90	per leg
RAD	3" Radius Corners for 3MM Edge	\$262	per table
SLG	Self-Leveling Glide	\$11	per glide







30X60" RECTANGLE TRAINING TABLE SHOWN WITH OPTIONAL CASTERS AND SQUARE LEGS

# MODEL / DESCRIPTION / LIST PRICING

# **POST | TRAINING | RECTANGLE**



Model	TableTop	Number	Table	Shpg.			LAMINATE	TOP ASSO	RTED EDGE	S		VENEE	RTOP
Number	Size	of Legs	Height	Wght	GRP1	GRP2	GRP3	GRP4	GRP5	GRP6	GRP7	GRP8	GRP9
PT2448	24X48	4	29"	70	\$1070	\$1089	\$1130	\$1242	\$1466	\$1653	\$1879	\$2591	\$2938
PT2460	24X60	4	29"	79	\$1118	\$1141	\$1191	\$1318	\$1569	\$1779	\$2030	\$2738	\$3072
PT2472	24X72	4	29"	88	\$1258	\$1283	\$1339	\$1480	\$1759	\$1989	\$2265	\$3077	\$3461
PT2484	24X84	4	29"	97	\$1448	\$1478	\$1550	\$1716	\$2048	\$2328	\$2662	\$3567	\$3981
PT2496	24X96	4	29"	106	\$1771	\$1804	\$1884	\$2065	\$2426	\$2728	\$3088	\$4027	\$4451
PT3048	30X48	4	29"	79	\$1091	\$1115	\$1171	\$1299	\$1551	\$1764	\$2018	\$2692	\$3002
PT3060	30X60	4	29"	118	\$1149	\$1176	\$1246	\$1389	\$1676	\$1913	\$2202	\$2875	\$3164
PT3072	30X72	4	29"	147	\$1364	\$1393	\$1463	\$1624	\$1941	\$2206	\$2524	\$3369	\$3752
PT3084	30X84	4	29"	113	\$1568	\$1601	\$1693	\$1886	\$2265	\$2585	\$2966	\$3903	\$4315
PT3096	30X96	4	29"	158	\$1869	\$1907	\$2011	\$2220	\$2634	\$2979	\$3397	\$4332	\$4724
PT3660	36X60	4	29"	131	\$1319	\$1348	\$1430	\$1593	\$1920	\$2194	\$2524	\$3298	\$3631
PT3672	36X72	4	29"	163	\$1389	\$1421	\$1517	\$1699	\$2066	\$2371	\$2737	\$3508	\$3822
PT3684	36X84	4	29"	129	\$1582	\$1621	\$1739	\$1960	\$2397	\$2762	\$3199	\$4033	\$4351
PT3696	36X96	4	29"	176	\$1890	\$1936	\$2072	\$2311	\$2789	\$3186	\$3661	\$4495	\$4789

## **OPTIONS**

CAS3	3" Locking Casters - Black	\$34	ea.
GD3	Flat Ganging Device for Café & Training Tables	\$144	per pair
STH	Special Table Height (other than 29")	\$66	per leg

SL	Square Leg/Column	\$141	per leg
PC	Polished Chrome (round leg only)	\$90	per leg
RAD	3" Radius Corners for 3MM Edge	\$262	per table
SLG	Self-Leveling Glide	\$11	per glide





## **MODEL / DESCRIPTION / LIST PRICING**

# **POST | TRAINING | TILTED SQUARE**



Model	Table Top	Number	Table	Shpg.	1	LAMINATE TOP EDGES	6
Number	Size	of Legs	Height	Wght	2B	3A	6Q
PTTSQ	36" x 52"	4	29"	85	\$1275	\$1499	\$1689

# **POST | TRAINING | BOWED TRAPEZOID**



Model	Table Top	Number	Table	Shpg.	1	AMINATE TOP EDGES	S
Number	Size	of Legs	Height	Wght	2B	3A	6Q
PTTZD	28" x 60"	4	29"	90	\$1292	\$1520	\$1715

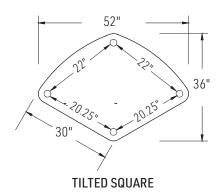
#### BOWED TRAPEZOID

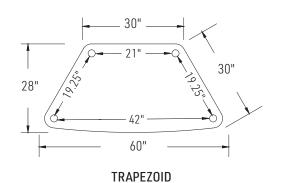
# **POST | TRAINING | BOOMER**

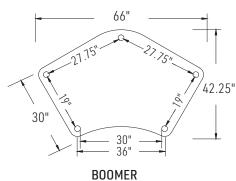


Model	Table Top	Number	Table	Shpg.	ı	AMINATE TOP EDGES	S
Number	Size	of Legs	Height	Wght	2B	3A	6Q
PTBMR	42" x 66"	5	29"	102	\$1565	\$1830	\$2057

Note: These special shapes are available in 3 edge choices only.







## **OPTIONS**

CAS3	3" Locking Casters - Black	\$34	ea.
GD3	Flat Ganging Device for Café & Training Tables	\$144	per pair
STH	Special Table Height (other than 29")	\$66	per leg

SL	Square Leg/Column	\$141	per leg
PC	Polished Chrome (round leg only)	\$90	per leg
SLG	Self-Leveling Glide	\$11	per glide







SQUARE FOLDING TABLE

## **MODEL / DESCRIPTION / LIST PRICING**

# POST | FOLDING | ROUND



Model	Table Top	Number	Table	Shpg.			LAMINATE	TOP ASSOR	TED EDGES			VENE	ER TOP
Number	Size	of Legs	Height	Wght	GRP 1	GRP 2	GRP 3	GRP 4	GRP 5	GRP 6	GRP 7	GRP 8	GRP 9
PF48D	48" Dia.	4	29"	114	\$2620	\$2683	\$2698	\$2842	\$3280	\$3645	\$4084	\$6001	\$7025
PF54D	54" Dia.	4	29"	129	\$2642	\$2709	\$2720	\$2869	\$3321	\$3695	\$4145	\$6062	\$7078
PF60D	60" Dia.	4	29"	147	\$2975	\$3067	\$3150	\$3363	\$3996	\$4523	\$5157	\$7051	\$7975

# **POST | FOLDING | SQUARE**



Model	Table Top Number Tal			Shpg.	LAMINATE TOP ASSORTED EDGES							VENEER TOP		
Number	Size	of Legs	Height	Wght	GRP 1	GRP 2	GRP3	GRP 4	GRP 5	GRP 6	GRP 7	GRP 8	GRP 9	
PF42S	42" Sq.	4	29"	113	\$2443	\$2496	\$2470	\$2587	\$2929	\$3214	\$3555	\$5482	\$6560	
PF48S	48" Sq.	4	29"	130	\$2577	\$2638	\$2640	\$2777	\$3194	\$3539	\$3954	\$5869	\$6910	
PF54S	54" Sq.	4	29"	149	\$2762	\$2834	\$2877	\$3049	\$3565	\$3993	\$4508	\$6416	\$7401	
PF60S	60" Sq.	4	29"	171	\$3007	\$3102	\$3194	\$3410	\$4057	\$4604	\$5255	\$7151	\$8060	

## POST | FOLDING | RECTANGLE



Model	Table Top	The state of the s		1.3											
Number	Size	of Legs	Height	Wght	GRP 1	GRP 2	GRP3	GRP 4	GRP 5	GRP 6	GRP 7	GRP 8	GRP 9		
PF3060	30 X 60	4	29"	106	\$2624	\$2688	\$2705	\$2847	\$3290	\$3656	\$4098	\$6013	\$7038		
PF3072	30 X 72	4	29"	118	\$2717	\$2786	\$2820	\$2984	\$3475	\$3883	\$4370	\$6285	\$7282		
PF3084	30 X 84	4	29"	147	\$2885	\$2973	\$3039	\$3235	\$3820	\$4306	\$4894	\$6794	\$7740		
PF3096	30 X 96	4	29"	158	\$3168	\$3256	\$3334	\$3536	\$4142	\$4651	\$5261	\$7159	\$8091		
PF3660	36 X 60	4	29"	118	\$2757	\$2831	\$2873	\$3046	\$3557	\$3988	\$4502	\$6410	\$7396		
PF3672	36 X 72	4	29"	131	\$2862	\$2948	\$3010	\$3198	\$3769	\$4246	\$4819	\$6720	\$7672		
PF3684	36 X 84	4	29"	163	\$3000	\$3094	\$3182	\$3397	\$4044	\$4581	\$5228	\$7124	\$8037		
PF3696	36 X 96	4	29"	176	\$3342	\$3445	\$3555	\$3790	\$4494	\$5080	\$5782	\$7675	\$8554		

Detail of Folding Mechanism



Note: Folding legs are only available with round column.

## **OPTIONS**

CAS3	3" Mobile Casters	\$34	ea.
GD3	Flat Ganging Device for Café & Training Tables	\$144	per pair
STH	Special Table Height (other than 29")	\$66	per leg

PC	Polished Chrome (round leg only)	\$90	per leg
RAD	3" Radius Corners for 3MM Edge	\$262	per table
SLG	Self-Leveling Glide	\$11	per glide



# POST COLLECTION CONFERENCE TABLES

## MODEL / DESCRIPTION / LIST PRICING

# POST|CONFERENCE|RECTANGLE



Model	TableTop	Number	Table	Shpg.			LAMINAT	ETOPASSO	RTEDEDGES			VENE	ERTOP
Number	Size	ofLegs	Height	Wght	GRP1	GRP2	GRP3	GRP4	GRP5	GRP6	GRP7	GRP8	GRP9
PC4272	42X72	4	29"	207	\$2656	\$2808	\$2984	\$3528	\$4822	\$5161	\$5843	\$8818	\$11219
PC4284	42X84	4	29"	234	\$2839	\$3007	\$3216	\$3828	\$5280	\$5665	\$6429	\$9572	\$12081
PC4296	42X96	4	29"	262	\$3260	\$3446	\$3689	\$4370	\$5979	\$6403	\$7250	\$10561	\$13187
PC4872	48X72	4	29"	220	\$2785	\$2948	\$3147	\$3739	\$5141	\$5510	\$6251	\$9342	\$11821
PC4884	48X84	4	29"	234	\$3154	\$3338	\$3565	\$4233	\$5824	\$6244	\$7082	\$10583	\$13389
PC4896	48X96	4	29"	280	\$3590	\$3793	\$4053	\$4797	\$6558	\$7021	\$7952	\$11634	\$14563
PC48108*	48X108	6	29"	310	N/A	\$4162	\$4450	\$5264	\$7196	\$7706	\$8722	\$12800	\$16044
PC48120*	48X120	6	29"	340	N/A	\$4380	\$4701	\$5590	\$7692	\$8247	\$9355	\$13611	\$16976
PC48144*	48X144	6	29"	380	N/A	\$5123	\$5493	\$6518	\$8962	\$9607	\$10894	\$15938	\$19936
PC6096	60X96	4	29"	316	\$3938	\$4175	\$4499	\$5371	\$7436	\$7977	\$9063	\$13066	\$16208
PC60108*	60X108	6	29"	351	N/A	\$4675	\$5047	\$6029	\$8367	\$8982	\$10211	\$14713	\$18249
PC60120*	60X120	6	29"	385	N/A	\$4922	\$5335	\$6402	\$8937	\$9601	\$10935	\$15642	\$19314
PC60144*	60X144	6	29"	410	N/A	\$5940	\$6428	\$7706	\$10737	\$11537	\$13133	\$18904	\$23421

 $<sup>^{\</sup>star}$  Asterisk after model number indicates 2 piece tops with center seam for tables over 96"

## POST | CONFERENCE | RACETRACK



INI LIKLINOL   I													
Model	TableTop	Number	Table	Shpg.			LAMINATE	TOPASSOR	TEDEDGES			VENE	ERTOP
Number	Size	ofLegs	Height	Wght	GRP1	GRP2	GRP3	GRP4	GRP5	GRP6	GRP7	GRP8	GRP9
PC4272RT	42X72	4-3"	29"	207	\$3013	\$3195	\$3437	\$4111	\$5711	\$6133	\$6977	\$10280	\$12894
PC4284RT	42X84	4-3"	29"	234	\$3192	\$3396	\$3673	\$4412	\$6170	\$6636	\$7563	\$11027	\$13759
PC4296RT	42X96	4-3"	29"	262	\$3374	\$3594	\$3903	\$4711	\$6631	\$7135	\$8145	\$11781	\$14622
PC4872RT	48X72	4-3"	29"	220	\$3137	\$3335	\$3599	\$4321	\$6034	\$6483	\$7384	\$10799	\$13498
PC4884RT	48X84	4-3"	29"	250	\$3506	\$3725	\$4018	\$4818	\$6716	\$7215	\$8215	\$12042	\$15066
PC4896RT	48X96	4-3"	29"	280	\$4048	\$4297	\$4644	\$5553	\$7718	\$8285	\$9424	\$13529	\$16741
PC48108RT*	48X108	6-3"	29"	310	N/A	\$4627	\$4994	\$5965	\$8267	\$8872	\$10083	\$14549	\$18059
PC48120RT*	48X120	6-3"	29"	340	N/A	\$4846	\$5248	\$6287	\$8762	\$9415	\$10718	\$15359	\$18990
PC48144RT*	48X144	6-3"	29"	380	N/A	\$5586	\$6035	\$7218	\$10032	\$10773	\$12256	\$17687	\$21950
PC6096RT	60X96	4-3"	29"	316	\$4359	\$4642	\$5046	\$6071	\$8501	\$9143	\$10423	\$14815	\$18218
PC60108RT*	60X108	6-3"	29"	351	N/A	\$5140	\$5592	\$6728	\$9436	\$10147	\$11575	\$16465	\$20260
PC60120RT*	60X120	6-3"	29"	385	N/A	\$5308	\$5788	\$6985	\$9827	\$10574	\$12069	\$17100	\$20991
PC60144RT*	60X144	6-3"	29"	410	N/A	\$7010	\$7677	\$9309	\$13191	\$14209	\$16252	\$22914	\$28034

 $<sup>^{\</sup>star}$  Asterisk after model number indicates 2 piece tops with center seam for tables over 96"

## **OPTIONS**

GD3	Flat Ganging Device for Café & Training Tables	\$144	per pair		
COT	Oval table top – add to rectangle top price	add 20%			
CBT	Boat table top – add to rectangle top price	add 25%			
PC	Polished Chrome (round leg only)	\$90	per leg		

STH	Special Table Height (other than 29")	\$66	per leg		
RAD	Radius Corners for 3MM Edge	\$262	per table		
CAT	Almost Rectangle table top	add 25%			
SLG	Self-Leveling Glide	\$11	per glide		







POST JR. 30" SQUARE TABLE

POST JR. 30" ROUND TABLE

#### **ORDERING INFORMATION**

- 1) Series Name
- 2) Model Number
- 3) Size
- 4) Quantity
- 5) Powder Coat Paint Color
- 6) Laminate Selection and No.
- 7) Edge Style Code and Color
- 8) Optional Items

#### **BASE SPECIFICATIONS**

Legs: The Post Jr. leg is made with 2", 14 gauge round steel tubing.

**Plate:** 2" x 4" stamped metal plate **Glides:** Adjustable steel glides

**Assembly:** Post base is a completely welded one piece base, no tie-rod assembly. The top plate is welded to the vertical column. Base mounts to tabletop with  $\frac{1}{4}$ -20 x 1" machine screws into metal inserts in top; NO WOOD SCREWS ARE USED.

## **STANDARD BASE FINISHES**

Metal Legs: Standard Powder Coat

#### **TABLE TOP SPECIFICATIONS**

#### Table Tops

Table top core is CARB Compliant 1.25" particle board. Laminate and phenolic backing are glued with water based adhesives.

#### **COLOR / EDGE SELECTIONS**

#### Laminate/Veneer Selections

ERG offers over 1000 standard laminate choices from Nevamar, Wilsonart, Formica and Pionite. Wood veneer is available in transparent stain colors - custom stain matching available for an upcharge.

#### **Edge Selections**

ERG offers a wide variety of table top edge materials including PVC, wood, aluminum and resin/urethane.

Special Edge Note: When ganging or butting tables together, ERG recommends using 3MM flat edge or flat wood edge. Square tables using **T-MOLD** edge will have a 3" radius on all corners.

#### **OPTIONS**

- CODE: CAS3 3" Black Locking Casters
- CODE: GD Flat Ganging Device for Café & Training Tables
- CODE: STH Special Table Height (other than 20" or 24")
- CODE: SLG Self-Leveling Glide



BLACK LOCKING CASTERS





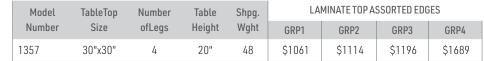




POST JR. 30" SQUARE TABLE, SHOWN WITH 20"H AND BENTON JR. CHAIRS

## **MODEL / DESCRIPTION / LIST PRICING**

# POST|JUNIOR|SQUARE





ROUND

## **POST | JUNIOR | ROUND**

Model	Table Top	Number	Table	Shpg.	LAI	MINATE TOP A	SSORTED EDO	SES	
Number	Size	of Legs	Height	Wght	GRP 1	GRP 2	GRP 3	GRP 4	
1358	30" D	4	20"	40	\$1049	\$1102	\$1183	\$1665	
1359	36" D	4	24"	50	\$1114	\$1177	\$1354	\$1924	

## **OPTIONS**

CAS3	Black Locking Casters	\$34	ea.	STH	Special Table Height (other than 20" or 24")	\$66	per leg
GD3	Flat Ganging Device for Café & Training Tables	\$144	per pair	SLG	Self-Leveling Glide	\$11	per glide